Getting Back Your Freedom Of Movement

KILLE EL REPLACEMENT SURGERY

PATIENT GUIDE

With ORTHOPILOT
A Pathbreaking Procedure Using Advanced Computer Navigation Technology

Output

Description:

A Pathbreaking Procedure Using Advanced Computer Navigation Technology

Output

Description:

O



Dr.Santosh Kumar

MBBS, D.Ortho, M.Ch.[Ortho], Specialist Orthopaedic Surgeon



POORVA ORTHOPAEDIC FOUNDATION

About Dr. Santosh Kumar



MBBS (JIPMER), D.ORTH (JIPMER); MCh ORTH (SCYCHELLS)

Head: Department of Computer Assisted Joint Replacement Surgery: BELLE VUE CLINIC JOINT REPLACEMENT SURGEON, ARTHRITIS FOUNDATION, INDIA

Subspecialty- Knee Joint- Total Knee Replacement, Knee Arthroscopy.

Fellowship in Joint Replacement, Max Hospital, New Delhi

TRAINED IN COMPUTER ASSISTED JOINT REPLACEMENT FROM AUSTRIA

Trained in Revision Knee and Hip Replacements

Trained in Complex Joint Replacement from the DELTA FOUNDATION of AUSTRALIA

INTRODUCTION

Dr Santosh Kumar and his team are leading knee specialists in Kolkata. He is one of the best doctors in Knee replacement today. Knee replacements are routine in Kolkata (Calcutta) today and Dr Santosh Kumar has been instrumental in making international quality knee surgery affordable to the mass.

HE HAS EXPERIENCE OF MORE THAN TWO THOUSAND KNEE REPLACEMENTS



















GRADUATION

MBBS – from Jawaharlal Institute of Post Graduate Medical Education and Research (JIPMER, Pondichery) Directorate General of health Services, Govt. of India from 1995 to 2001. HOUSE JOB in Department of Orthopedics, JIPMER from April 2001 to June 2002.

POST GRADUATION

D Orth from Jawaharlal Institute of Post Graduate Medical Education and Research (JIPMER, Pondichery) Directorate General of health Services, Govt of India from 1st April to 31st March 2005.

BONE BANK JIPMER

In charge bone bank JIPMER from April 2004 to March 2005. TRAUMA COURSE online of ADVANCED TRAUMA LIFE SUPPORT at CMC Vellore January 2005.

Clinical Research Fellow in Orthopaedic Oncology at JIPMER Hospital from April 2005 to June 2005.

REDISTRAR ORTHOPEDICS

Whole time registrar in Orthopaedics at Bhattacharyya Orthopaedics and Related Research Center (P) Ltd., Narayanpur, Kolkata – 136 from 1st July 2005 to 31st June 2007.

MCh ORTH

Passed MCh ORTH from the University of Seychelles American Institute of Medicine, March 13th 2008.

MCh Thesis: a study into the controversial aspects of interlocking nail of femur.

TRAINING

DELTA COURSE for advanced aspects of complex primary and REVISION knee replacement. At MAX Hospital , New Delhi in Sept, 2008.

FELLOWSHIP in KNEE REPLACEMENT in Max Hospital, New Delhi from Sept, 2008 with Dr. S.K.S. Marya for total of 54 knee replacement surgeries.

AO SPINE Training in Bombay July 2009.

AO TRAUMA Training 8th to 10th Oct, 2009, Kanpur

DELTA COURSE for Advanced Aspects of Complex Primary and Revision Knee Replacement, at SUN SHINE Hospital, Hyderabad in Nov, 2009.

Ranawat joint replacement course in Jan 2010 Kolkata

Trained in complex joint replacements, at Bangkok. Jan 2011 by DEPUY institute at Bangkok

Trained in revision joint replacements by DE PUY institute at Chennai, June 2011. Medtronics Academy course in cervical spine in October 2011

Trained in computer assisted knee replacement at Fortis Chandigarh in Jan 2012

AO advanced trauma course in March 2012 at Kolkata

TRAINING [continued]...

Trained in complex joint replacements in USA , PHOENIX, by KLEOS foundation (Smith and Nephew educational body) April 2012

Trained in minimally invasive spine surgery by Medtronics Academy foundation May 2012
Trained in computer assisted navigation technology for knee replacement in Vienna Austria, in June 2012.

PAPERS PUBLISHED / PRESENTED

Bilateral fracture dislocation of Hip, pipkin 1 – its management and the result – published in the West Bengal journal of orthopaedics – vol 20, number 2, September 2006, myself as Primary author. The role of total hip replacement in ankylosing spondylitis patients – under consideration for publication in the Indian journal of orthopaedics.

OPPONENSPLASTY – a method to reconstruct the post polio paralytic thumb – presented at the midcon 2005, West Bengal Orthopaedic Association.

Follow up of 24 total hip replacements in ankylosing spondylitis patients presented at the annul conference of the West Bengal Orthopedics Association 2006.

AWARDS RECEIVED:

Dr.Santosh Kumar received Certificate of International Excellence in Minimally Invasive Computer Assisted Joint Replacement Surgery by the ASCULAP ACADEMY, Germany





Titles

Part A

- 1. Knee Pain
- 2. Osteoarthritis
- 3. Rheumatoid Arthritis
- 4. Trauma related Arthritis
- 5. The Knee Joint
- 6. Knee Replacement
- 7. Your Knee Evaluation
- 8. Surgery
- 9. Navigation With OrthoPilot
- 10. What To Expect After Surgery
- 11. Physical Therapy
- 12. Progress
- 13. Home Care
- 14. Medication / Pain Control
- 15. Resuming Activities
- 16. Special Instructions

Part B

- 15. Other Patients' Experiences
- 16. For Outstation Patients
- 17. For International Patients
- 18. For Corporate Patients
- 19. For Communities / Institutions
- 20. What the Press / Media says
- 21. Cashless Mediclaim Facility
- 22. The Fees
- 23. Online Consultation / Video Conference
- 24. About The Doctor / Surgeon
- 25. About the Foundation
- 26. Contact Details







SECTION A



Knee Pain

When debilitating pain, accompanied by stiffness, swelling and limited motion in your knee keep you away from your daily activities, it may be time to consider total knee replacement. The development of total knee replacement technology began more than 30 years ago. Each year, more than 800,000 people worldwide undergo knee replacement surgery to help ease pain and stiffness and restore mobility.

The most frequent cause of discomfort and chronic knee pain is arthritis, which is one of the leading cause of disabilities in India. In fact, it's estimated that 1 in 5 people in India has arthritis, and two-thirds are above the age of 60.

Of the more than 100 types of arthritis, the following three are the most common causes of joint damage:

- 1. Osteoarthritis
- 2. Rheumatoid Arthritis
- 3. Trauma Related Arthritis



Arthritis

Osteoarthritis is a disease that involves the breakdown of tissues that allow joints to move smoothly. The layers of cartilage and synovium become damaged and wear away, leaving the underlying bones unprotected from rubbing against each other.

Rheumatoid arthritis is a systemic disease because it may attack any or all joints in the body. It affects women more often than men and can strike young and old alike. With rheumatoid arthritis, the body's immune system produces a chemical that attacks and destroys the synovial lining covering the joint capsule, the protective cartilage and the joint surface, causing pain, swelling, joint damage and loss of mobility.

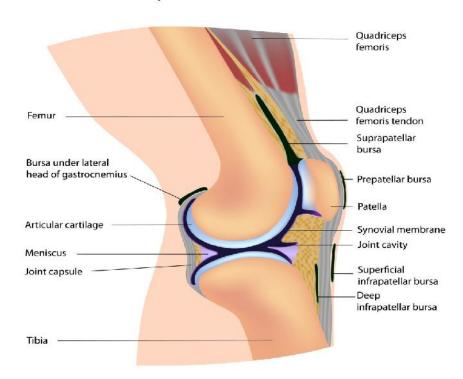
Trauma-related arthritis, which results when the joint is injured, is the third most common form of arthritis. It also causes joint damage, pain and loss of mobility.

The Knee Joint

The knee is the largest joint in the body. It is commonly referred to as a "hinge" joint because it allows the knee to flex and extend. While hinges can only bend and straighten, the knee has the additional ability to rotate (turn) and translate (glide). The knee joint is formed by the shin bone (tibia), the thigh bone (femur) and the kneecap (patella). The end of each bone is covered with a layer of slick cartilage, which cushions and protects the bone while allowing smooth movement. If damaged, the cartilage cannot repair itself.

Tough fibers, called ligaments, connect the bones of the knee joint and hold them in place, adding stability and elasticity for movement. Muscles and tendons also play an important role in keeping the knee joint stable and mobile.

Anatomy of the Knee Joint



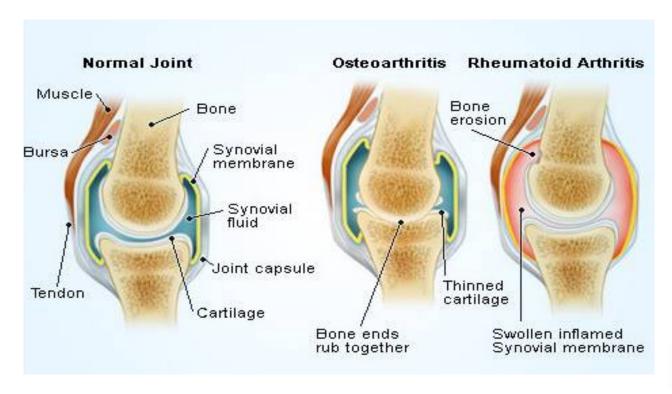


Knee Replacement

When medications, physical therapy and other conservative methods of treatment no longer relieve pain, total knee replacement surgery may be considered. Your surgeon will help you decide if the pain and loss of movement is severe enough that you should undergo the procedure. Your orthopaedic surgeon can replace your arthritic knee with total knee implants, which have been shown to provide long-term relief.

In general, 90% to 95% of patients are satisfied with the outcome of their total knee replacement, and in some designs, 95% of the knee replacements are still in use after 10 to 15 years. In total knee replacement (or arthroplasty), the diseased surfaces of the bones are replaced with implants called prostheses. The femoral (thigh) component is made of metal and covers the end of the thigh bone. The tibial (shin bone) component is made up of both metal and polyethylene (medical-grade plastic) parts that cover the top end of the tibia. The metal forms the base of this component, while the polyethylene is attached to the top of the metal. That polyethylene "insert" serves as a cushion—a smooth gliding surface between the two metal components.

The third component, the patella or kneecap, may be all polyethylene or a combination of metal and polyethylene. The components may be cemented to the bone or, in some cases, inserted without cement to allow bone tissues to grow into the three-dimensional porous coating of the device. The total knee replacement is inserted through an incision and the new components are stabilized by your ligaments and muscles, just as they are in your natural knee.





Knee replacement surgery is a highly successful (99% & above) and very safe procedure.



Your knee evaluation

Your knee evaluation will begin with a detailed questionnaire. Your medical history is very important in determining whether surgery is necessary and medically safe. It helps the surgeon understand your pain, limitations in activity and the progression of your knee problem.

After your history is taken, a physical exam is performed. The range of motion of your knee is measured, your legs are evaluated for conditions such as bowlegs or knock-knees, and your muscle strength is analyzed. The surgeon will observe how you walk, sit, bend and move. X-rays will be taken of your knee joint.

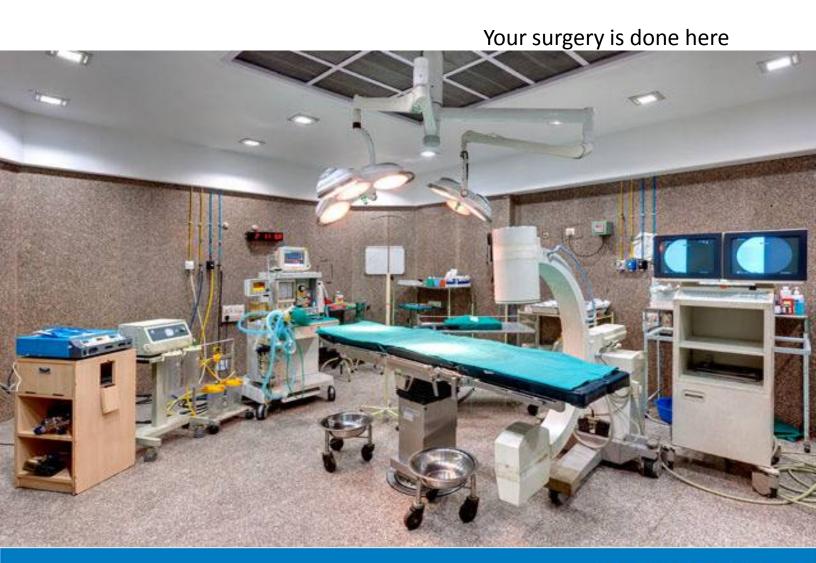
A small amount of fluid may be taken from your knee joint to check for infection. After your initial orthopaedic evaluation, the surgeon will discuss all possible alternatives to surgery.

If the X-rays show severe joint damage and no other means of treatment has provided relief, total knee replacement surgery may be recommended.



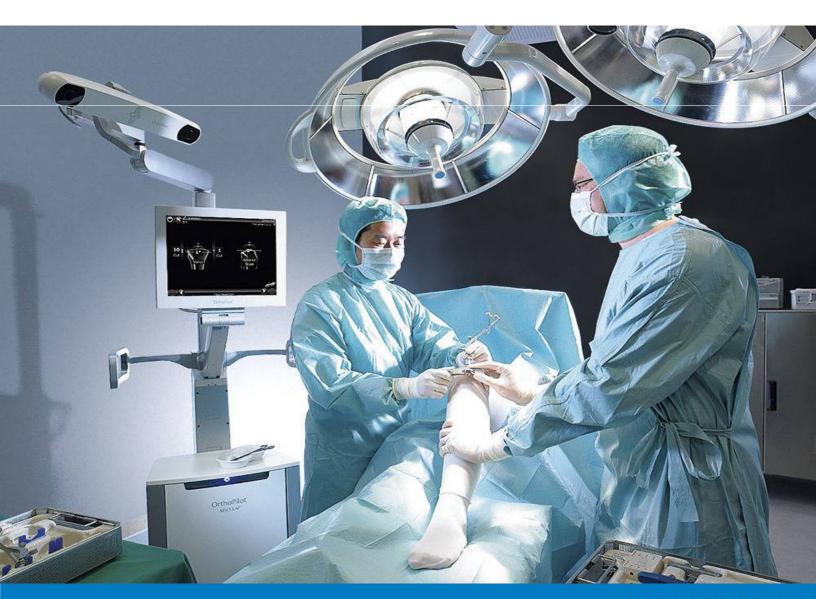
Surgery

To prepare yourself for surgery, you may be asked to do a number of things, including lose weight and / or stop smoking (if applicable). It is essential that you tell your surgeon about any medications or supplements you are taking. Bring a list of all medications and dosages, including over-the counter medications to your appointment. Your doctor may want you to donate your own blood ahead of time for a possible transfusion during surgery.



Advancement in Knee Replacement

- The Improvements in joint replacement surgical techniques and technology have greatly increased the effectiveness of this surgery.
- Dr.Santosh kumar does the surgery using the latest & most advanced computer navigation system -Orthopilot



Computer Assisted Knee Replacement

Computer navigated surgery is a state-of-the-art surgical technique which lifts the accuracy of knee replacement surgery from around 80 per cent to up to 95 per cent, so improving the longevity and functioning of the artificial joint. An increasing number of skilled and respected Orthopedic surgeons are using computer navigated systems, such as Ortho Pilot, because they ensure their patients get precisely aligned knee replacements time after time.

Everyone is different and so are their knees! Computer navigated surgery takes into account each patient's shape and size and allows a surgeon to use, what is essentially a mini GPS system, to register the exact bio-mechanic anatomy of the leg and knee joint to ensure each replacement is as accurate as possible.

Computer navigated surgery maps the position of the bones which make up each patient's knee joint using sensors which are placed at either side of the knee. These create a detailed image and provide real-time information on a computer screen which helps the surgeon accurately guide the implant into position.

Computer navigated systems, such as OrthoPilot, do not perform the operation! They do not replace the skill and experience of your surgeon, but are an invaluable tool which enhance the outcome of total knee replacement operations.



What the Surgeons Say:

"This is the breakthrough of the 21st Century"

Dr. Alberto Gregori

An increasing number of Orthopaedic surgeons are adopting computer navigated systems like OrthoPilot, because it is delivering superb outcomes for their patients time after time.

This surgical breakthrough lifts the accuracy of total knee replacement surgery from around 80 to more than 95 per cent which should lead to longer lasting and better functioning implants.

"OrthoPilot takes the guesswork out of surgery"

Dr Frederick Pickard


As we are living longer, more active lives experts predict there will be a 700 per cent increase in knee replacements by 2030. By that time, many more surgeons will be performing navigated surgery, not just for knee surgery but for spine, hip, and trauma surgery.





Dr.Santosh Kumar here is seen with the advanced Orthopilot System: used in Knee Replacement surgery

Joint Prosthesis are made as per Patients' need using this advanced system. Very few surgeons have access to this technology in India.



Third Generation Knee





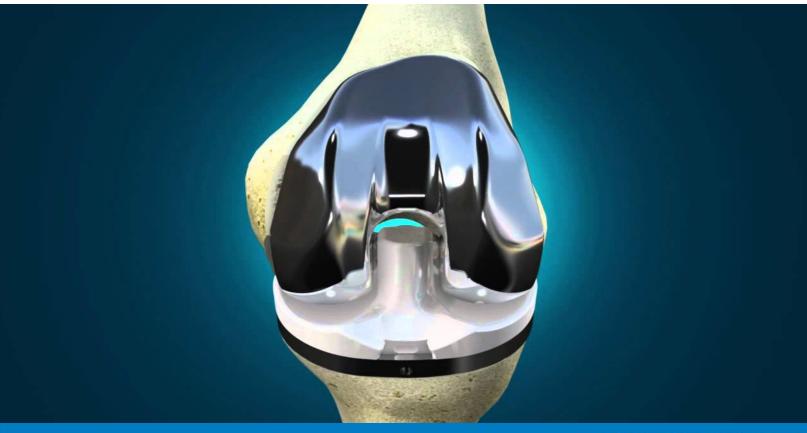
Can you see how well the artificial knee fits perfectly on the bones?



The Modern Knee




Knee for the modern Lifestyles!



What to expect after Surgery?

It is normal to feel pain and discomfort after surgery. Be sure to inform the nurse of your pain. Your leg will be supported and elevated on one or two pillows to help your circulation and stretch your muscles. Under the direction of your surgeon, you will be asked to move your ankle to promote circulation and prevent stiffness in your ankle joint. The nurse will help you find comfortable positions and encourage you to do the ankle exercises. After 24 hours, you should begin to drink fluids regularly, according to your surgeon's directions.



FACILITIES

State of the art Equipments & Advanced Diagnostic & Surgical Facilities are available here













Before & After Knee Replacement





Before After





Physical Therapy

Your surgeon will recommend and supervise your knee rehabilitation program, which typically begins 24 hours after surgery. Isometric exercises (tightening muscles without moving the joint) will begin while you are still in bed. You will be instructed to do these exercises a number of times per day. You will be encouraged by the physical

therapist to move your ankle and other joints so that you will remain strong.

These exercises will help you regain strength and mobility. The therapist will teach you the safest methods for getting in and out of bed or a chair, on and off the toilet and other ways to protect your joint while you recover.




Physical Therapy



Examples of knee extension exercises

The day after surgery, you will probably begin walking and exercising your knee joint. The exercises will probably be done twice daily. While in the hospital, the physical therapist will assist you when getting out of bed, standing up, or learning to use a walker or crutches. Your walking distance will gradually increase.

Bending your knee during the exercises may be painful. Pain medication taken before therapy will make the exercises more comfortable. Ice packs, hot packs and other treatments may also help. The therapist will monitor your daily progress and inform your surgeon.



Example of how to properly sit while using crutches.
Note: The leg must be kept straight.

Progress

Knee replacement typically requires a hospital stay of three to five days. Depending on your progress, you could gain independence within one week after surgery. The hospital may provide an elevated chair and elevated toilet, both of which should make it easier to sit. At home, you will need a firm chair with arms.

The therapist will teach you how to dress, get out of bed without help and use a walker or crutches. You will continue strengthening exercises in preparation for your return home. It is important for you to follow your surgeon's directions

throughout your rehabilitation. Arrangements will be made for follow-up visits with your surgeon. It is not uncommon to still experience some pain. The full recovery period normally lasts three to six months.





Common Post Operative Course

- Day 1 Standing, bending and sitting out in a chair, May take a few steps with help
- Day 2 Walking (with aids)
- Day 4/5 Stair climbing
- Day 5-7 Home (with 2 walking sticks)
- Week 6 Walking unaided (or 1 stick),
 Driving
- Week 10-12 Full Recovery



Home care

Just prior to your discharge, you will receive instructions for your at-home recovery. Once you arrive home, one of the first things you should do is call the surgeon and make an appointment for a follow-up visit. Look for any changes around your incision. Contact your surgeon if you develop any of the following:

- 1. Drainage and/or foul odor from the incision.
- 2. Fever (temperature about 101 degrees F or 38 degrees C) for two days.
- 3. Increased swelling, tenderness, redness and/or pain. Take time to adjust to your home environment. It is normal to feel frustrated, but these frustrations will soon pass. It is OK to take it easy.



Medication/Pain control


It is normal for you to have some discomfort. You will probably receive a prescription for pain medication before you go home.

If a refill is needed, please call your surgeon's nurse at least five days before you run out of pills. Please contact your surgeon if you have increased discomfort or pain.



Resuming activities

Since recovery is different for each person, your surgeon will inform you when you can resume activities such as returning to work and driving a car. You may resume sexual activity at any time as long as you keep all knee precautions in mind. As you heal, it's important to remain active—but don't overdo it. It generally takes three to four months before you can begin low-impact activities such as walking, golfing, bowling and swimming. Jogging, high-impact aerobics and contact sports should be avoided. Although your new knee is made of durable materials, it is still vulnerable to wear and tear. As you progress, ask your surgeon for guidance on activities. Please seek advice on future activities from your orthopaedic surgeon.



- Do's and Don'ts -

Allowed activities

Walking

Slow Dancing

Stationary or Non-stationary

Bicycle

Bowling

Golf

Low-impact Aerobics

Croquet

Swimming

Shuffleboard

Horseshoes

Allowed Activities With Some Experience

Hiking (mild to moderate)

Rowing

Cross-Country Skiing

Stationary Skiing (Nordic Trac)

Faster walking

Tennis (non-competitive)

Certain Weight Machines

Ice Skating

Activities Not Recommended

Handball

Squash

Rock Climbing

Soccer

Singles Tennis

Volleyball

Football

Gymnastics

Lacrosse

Hockey

Basketball

Jogging

Running

Probably Not Recommended

Roller Blading

Inline Skating

Downhill Skiing



Special instructions

You may be seen six weeks, five months and one year after your surgery. Your surgeon may request to see you once a year after the first year, even if you are not having problems.

Any infection must be promptly treated with proper antibiotics because infection can spread from one area of the body to another through the bloodstream. Every effort must be made to prevent infection in your implant. You should always tell all your doctors (including dentists) that you have a knee replacement. If you are to have dental work performed, please call your surgeon prior to having this work done. Your surgeon will most likely prescribe an antibiotic for you. Antibiotics must be used before and after any medical or dental procedure—a precaution that must be taken for the rest of your life.



Frequently Asked Questions

Q: How do I know if I need a knee replacement?

A: The best time for surgery is based on how bad your osteoarthritis is, the level of pain, how much you can move, and other factors. It's your knee's condition, not your age, that generally determines when you need knee replacement. You and your surgeon will decide the best time for surgery.

Q: Why do some people delay knee replacement surgery?

A: People are often fearful about surgery. Yet once they have it, many of these same patients wish they had done it sooner. When they are able to go back to several of the activities they enjoyed before the surgery, with less pain and more mobility, they are very happy they had the surgery.

Q: What can I expect from my new knee?

A: Patients may be able to return to a healthy, low impact, active lifestyle after knee replacement surgery — including walking, swimming, cycling and low-impact sports such as golfing. You and your surgeon should discuss what's right for you.

Q: Am I too old for this surgery?

A: Age is not a problem if you are in reasonable health and have the desire to continue living a productive, active life. You may be asked to see your physician for an opinion about your general health and readiness for surgery.

Frequently Asked Questions

Q: What will occur during surgery and how long will the knee replacement operation take?

A: The surgeon will make an incision on the top of your knee in order to expose the damaged area of your joint. The standard incision size can be as long as 10 inches, but a minimally invasive procedure can result in incisions as short as 4 inches. During the operation, the surgeon moves your kneecap aside and cuts away damaged bone and cartilage, which are then replaced with new metal and plastic components. The components combine to form a synthetic (but biologically compatible) joint that mimics the movement of your natural knee. Most knee replacement procedures take 1.5 to two hours to complete.

Q: How long will recovery and rehabilitation take?

A: Rehabilitation and recovery take time and hard

work. Each person is different; the length of recovery depends on your particular situation, overall health, and on your individual circumstances. Many people achieve recovery in three to six months.

Q: How long will the artificial knee joint last and will I ever require a revision (a second knee replacement)?

A: Studies show that upwards of 85 percent of patients still have a functioning artificial joint 20 years after receiving it. However, wear and tear on the joint can adversely affect its performance and lifespan. Younger patients are more likely to have the joint wear out and require a revision during their lifetime. Consult with a doctor about what's right for you.



MYTHS of Total Knee Replacement [TKR]

- 1. Hip replacement works but knee replacement doesn't.
- 2. Knee replacements are still experimental
- 3. Knee replacements only last 8-10 years may be 15 years maximum
- 4. I am too fat my implants might break
- 5. TKR surgery is too costly
- 6. TKR is not successful.
- 7. After TKR, I have to be bedridden for 3 months.
- 8. A total knee replacement implies that everything about the joint is being replaced

All These Are False !!!



BENEFITS of Total Knee Replacement [TKR]

- TKR can relieve pain that doesn't respond to other treatment options
- Pain reduction in over 95% of the patients
- Reduced stiffness and improved joint movement
- Increased walking ability
- Improved alignment of deformed joints



SECTION B



Patients' Experiences [All Ortho Procedures]



Maya Ghosh, 66 years Kolkata

"I had been suffering from knee pain for last one year. It was difficult to walk. I heard of Dr. Santosh Kumar from my friend and got my knee operated. I now can walk. My friend too is well now. Thanks to Dr. Kumar".



Mr Das, Ulta Danga, Kolkata

Operated for Rheumatoid Arthritis of knee. Total knee replacement done in may 2012. Retired but socially very active, was crippled and home bound, till he started moving out after knee replacement. He says, " it feels as if my age has reduced by 20 years".



Prem Lakhani, 75 years, Kolkata

"I had long knee problem . I consulted Dr. Santosh Kumar. I was operated on 7 Jan, 14, detained in hospital for 4 days and started walking within 4 days. No pain and I am walking almost normally. I am back to normal work. Thanks to Dr"



Parbati Roy, 67 years, Kolkata

"I am 67 year. I have been suffering since 2005 and was under medication. In Oct 2013, I was almost crippled. At this stage, one of my cousins suggested for Dr. Santosh Kumar. He operated my right knee and my left knee was operated in next July. Am fine now"



Sister Jaya, Belle Vue Clinic

"Working as in-charge nurse had become so painful till I saw some operated cases by Dr Kumar and their results at our hospital. I decided to go for Knee Arthroplasty(replacement). Am happy that within a month I joined back my work with confidence."



Mr Banerjee, Beliaghata, Kolkata

An retired footballer says, "knee pain and stiffness had crippled my life in sharp distinction to the joy of playing football in my early age, actually I had suffered from ACL injury which accelerated osteoarthritis. I am happy that the joy of movement has been restored".



Arun Kumar Jana, 71 years

"I have been suffering from knee pain since 2005. I got Dr. Santosh Kumar's contact through internet. He advised for knee replacement. Although I was scared by many, yet Dr. Kumar explained all in details and operated. He and his team had been cooperative".



Prof. Malabika Deb

After the knee replacement, I can climb up the stairs and walk. Feeling much better...



A Patient rides a bicycle with ease after undergoing Knee Replacement by Dr.Santosh Kumar using Orthopilot, an advanced computer navigation procedure.

More Patients Experiences & Testimonials can be provided on request



What The Press Says: Set 1

THE TIMES OF INDIA

21 November 2013

New surgery boon for knee patients

Kolkata: The periods of hospitalization and recovfor knee-replacement gery patients have surgery patients have come down significantly, thanks to improved tech-niques and quality im-plants. Such surgery was conducted on three pa-tients at Belle Vue Clinic on Wednaseday. on Wednesday.

Earlier, a knee-replace-ment surgery meant at least six days of post-oper-ative hospitalization and the patient would be able to walk only four days later. But now, patients can stand

But now, patients can stand up within hours of the surgery and start walking on the second day.

While doctors in the city have been performing minimally invasive surgery for quite some time now, minimally invasive computer assisted total knee arthroplasty was performed on three patients—Sambhunath Bit (52), Meena Devi Chowdhury (65) and Chhaya Chattopadhyay (72)—at Belle Vue on Wednesday.

"Computer-assisted to-

"Computer-assisted to-tal knee arthroplasty and minimally invasive sur-geries have been performed in the city, but independ-



A patient after surgery

computer assisted knee arthroplasty is being done in Belle Vue Clinic for the first time in eastern India," said Dr Santosh Kumar who performed the surgery, one of them live. on Wednesday.

The conventional pro-

cedure enabled the patient to stand up on the third day of surgery, walk on the fourth day and get dis-charged from the hospital either on the fifth or the sixth day. But minimally invasive surgery enables the patient to stand within a few hours of the surgery, walk on the second day and walk out of the hospital on

The Telegraph METRO

Tech boost for surgery

OUR SPECIAL CORRESPONDENT

Hip and lone replacement surgeries in the city will now be more precise and less risky with a new computer-navigat-ed technique that can tell from outside the exact position of bones and the alignment of

hones and the alignment of ligaments.

Relle Yue Clinic on Monday dial med to be the first in the city to introduce the "fourth generation" machine from Germany. The new technique will make the surgeries at least 10 minutes longer. "It has more checks and balances and so it takes more than the standard one and a half hours for other

computer-assisted procedu-res," said Santosh Kumar, orthopaedic surgeon and head of the joint replacement sur-gery unit at Belle Vue. Computer-mavigated sur-geries have been conducted in Calcutta since 2006, but the German technology promises

Calcutta since 2006, but the German technology promises to increase the accuracy of kneer-replacement surgeries from around 60 per cent to up to 85 per cent, say doctors.

The machine maps the position of bones in the knee joint using sensors. These sensors create a detailed image and provide information on a computer screen that help the surgeon install the implant. "The equipment not only

takes into account the bones out also aligns soft tissues like ligaments. So there is less chance of damage to liga-ments and other uncertainties too," Kumar pointed out. Buddhadeb Chatterjee, or-the reliable to the contractions of the colle-

Buddhadeb Chatterjee, or-thopaedic surgeon with Apollo Gleneagles Hospitals, said the software would make things easier for surgeons. "Steps like bone registration are not re-quired. Bone registration is a process in which pointers are rubbed on the bones and the images are transferred to the computer through infrared," said Chatterjee. He said the software was more practise and therefore better results were expected.

The Statesman

Urgent joint replacement at prominent city hospital

Godo news awaits for people requiring upon 1,000 in replacement and expecting a speedy recovery? The Bells Vie Clinic has introduced a minimally invasive procedure, which would take one-and-and hours to conduct knee surgeries and move importantly the gattern of the state of the



total knoe authroplasty has been done for the first time in the eastern part of the total part of the country builds conventional surgeries where the patient takes a longer time to heal, the latest procedure nor only saves time, but also leads to a very minimal blood loss, "said D-Kumar, the bended to omputur sasists ed (navigated) joint replacement centre at Belle Vue. Hefurther said, the trans-plant costs a little more than Rs 1 lakh and can last

than Rs. I labb and can last for several years.

"The treatment is of immense help to those who are at the peak of their pro-fessional lives and look for early recovery. They can resume normal life within a few days of surgery."

THE ASIAN AGE

Advanced knee surgery raises patients' hopes

For the first time in eastern india, Minimally Invasive Computer Assisted Total Roce Arthoplasty, WilCA TRAD surgery was per formed on three patients on surgery reduces recovery time for patients. The surgeries were period to the surgery reduces recovery time for patients. The surgeries were performed at Bolle Vue Clinic under the supervision of Drantosh Kumar Interestingly, the live surgery partnersed on the knee of 72-year-old Chaya

Chatterjee was shown on a giant screen at the clinic. It was a unique way to introduce one of the best medical advancements. This latest (MICA-TKA) procedure enables patients to stand up on his feet on the same day of the surgery, climb the stairs on the second day and are released on the third day. While the conventional procedure takes at least seven days 'time for the knee of a patient to function properly.

According to Dr Kumar, the knee transplant is use-

ful for professionals who need a high performing knee.

"The surgery results in fantastic tackling of knee cap bone which leads to improved and full knee bending.

"With this knee transplant, people now will be able to use public transport, indulge in sports activities and lead a normal life," said Dr Santosh Kumar, who is also the head of the climic's Computer-Assisted (Navigated) Joint replacement Centre.

THE ASIAN AGE

29th January, 2013

KNEE JOINT REPLACEMENT MACHINE UNVEILED

AGE CORRESPONDENT KOLKATA, JAN. 28

The world's most modern and advanced kneejoint replacement navi-gation machine, OrthoPilot, an innova-tion to make knee and hip surgeries accurate and mathematical was unveiled on Monday at Belle Vue Clinic.

Made in Germany, the

fourth generation machine is said to be the first of its kind in eastern India. Consultant orthopaedic surgeon and head of KIMS, Hyderabad, Dr Krishna Kiran said: "It's the pre-cision which has enhanced with OrthoPilot. It is more accurate as machine allows error-free surgery."

hindustantimes

29th January, 2013

NOW, COMPUTERS AID IN JOINT REPLACEMENT SURGERY IN CITY

HT Correspondent

letters@bindustantimes.com

KOLKATA: Belle Vue Clinic installed 'orthopilot'; on Monday, the fourth generation navigation system that helps doctors eliminates human errors in hip and knee replacement and corrective surgeries.

"The machine's efficiency is much higher than the devices normally used for knee and hip replacement surgeries. Orthopilot is a hi-tech machine for enhancing precision during surgeries," Dr Krishna Kiran, director, Institute of Computer Assisted Joint Replacement Centre, Hyderabad, said during the launch of the Germanmanufactured device.

"Prior to computer-assisted devices, we couldn't be certain that an implant would be placed in the optimal position. It allows easy minimally invasive surgery, decreasing recovery time and post-operative pain,"

The increased accuracy also help increase the life of the implants, while causing less blood loss in the patient. In fact, most patients are able to walk one day after the surgery.

Stating that Orthopilot is a powerful surgical tool that combines dedicated software with superior instrument design, knee surgeon, said Dr Santosh Kumar, head of the institute of Computerassisted (navigated) joint replacement centre at the clinic.

"It guides a surgeon to make precise cuts in the joints and remove deformities, by using infrared camera. It gives patient specific information during surgery while virtually eliminating expensive and radiation intensive CT and MRI scans before the surgery," Dr Kumar added.

THE TIMES OF INDIA

29th January, 2013

Orthopilot for accurate joint surgery

Kolkata: Have someone in your family, who needs to undergo a hip or knee joint replacement sur-gery? Yes, these surgeries are common in the city now but precision levels depend on the surgeon's eyes. Hence, many patients complain of problems eyes, rener, many patterns companior is proteins post surgery as the replaced time is misalligned. So, those asked to go under the sealp may harbour ap-prehension after hearing tales of misalignment. But help is at hand in the form of a computer-guided orthopilot. The fourth generation hip and lease loint producement majoration machine unex-

knee joint replacement navigation machine was inaugurated at the Belle Vue Clinic on Monday. Housed in the hospital's Institute of Computer As-

sisted (navigation) Joint Replacement Centre, the orthopilot is the first in eastern India.

The institute's head, Dr. Santosh Kumar, said: "Orthopilot eliminates uncertainty and enhances precision. It also enhances long term results as deprecision. It also enhances long term results as de-viation from goals during surgery is eliminated and the implants survive 1.5 to two times longer." According to him, a replaced knee under conven-tional surgery lasts 810 years, while one implanted with an orthopilot stays intact for 15-20 years. The costs under both, techniques remain around the same—RS 1.60 lakh. The same surgery costs RS 15 lakh in findian currency in the UK, he said. TeV

News About Dr. Santosh Kumar, About Ortho Pilot & Advanced **Procedures Done By Him**



What The Media Says – Set 2









আনন্দবাজার পত্রিকা

21 November, 2013

হাঁটুর চিকিৎসায়। কম্পিউটারের সাহায্যে সামান্য কাটাছেঁড়ায় হট্ট প্রতিস্থাপনের নতুন যত্র উদ্বোধন হল। বেলভিউ নার্সিংহোমে নার্সিংহোমের জয়েন্ট রিপ্লেসমেন্ট কেন্দ্রের প্রধান চিকিৎসক সম্ভোষ কুমার যন্ত্রটির সাহায্যে এ দিনই হাতেকলমে হাঁটু প্রতিস্থাপন করে দেখান। পরে সাংবাদিক সম্মেলনে তিনি বলেন, "প্রথাগত অস্ত্রোপচারের অন্তত তিন দিন পরে রোগী নিজে পারেন। অস্ত্রোপচারের দিনেই রোগী দাঁড়াতে পারেন। তৃতীয় দিনে তাঁর হাসপাতাল থেকে ছুটি হয়ে যায়। এ ক্ষেত্রে কাটাছেঁড়া, রক্তক্ষরণ অনেক কম। চিকিৎসার খরচও কম।"



घटने की सर्जरी अब और सहज

कोलकाता आधुनिक तकनीक तथा कम्प्यूटर की मदद से घुटने की सर्वारी अब और सहज हो गई है। सर्वारी के बाद मरीज को ज्यादा दिनी तक अस्मताल में रहना भी नहीं पड़ेगा



News About Dr.Santosh Kumar, About Ortho Pilot & Advanced Procedures Done By Him in TV & Press

এই বিষয়

বৃহস্পতিবার ২১ নভেম্বর ২০১৩

হাঁটু প্রতিস্থাপনের দিনেই চলাফেরা

এই সময়: ছট্ট প্রতিন্থাপনের ছ' ঘণ্টা পরই রীতিমতো হাঁটতে গুরু করলেন রোগী। কল্পনা না। বাস্তবেই এমন অভিনব অন্ত্রোপাচার সম্ভব হল খাস কলকাতায়। সেই রোগীকে বৃধবার সংবাদমাধ্যমের সামনে এমে হাসপাতাল কর্তৃপক্ষের দাবি, পূর্ব ভারতে এমন অন্ত্রোপচারের নজির এই প্রথম। চিকিৎসকরা জানাচ্ছেন, দু' দিন পর তাঁকে হেড়েও দেওয়া হবে হাসপাতাল পেকে। সৌজব্যে, 'মিনিমালি ইনভেসিভ কম্পিউটার অ্যাসিস্টেভ নি ট্রাপপ্রান্ট'। সহজ বাংলার, কম্পিউটারর স্থায়ায়্য নামমাত্র কটিটিক্রের করে অপারেশন। এ দিন বেলভিউ ক্রিকে দুই রোগীর

এমনই অস্ত্রোপচারের সাহায্যে হট্টি প্রতিস্থাপন করা হয়। সকালে যাঁর অপারেশন হয়েছিল, তিনি বিকেলেই হটিচলা শুরু করেন। বিকেলে যাঁর প্রতিস্থাপন হয়, তিনি আজ, বৃহস্পতিবার সকাল থেকে হাটতে পারবেন বলে দাবি বিশেষজ্ঞ ট্রাসপ্লান্ট সার্জেন সন্তোষ কুমারের। তিনি বলেন, কব্রিম হাঁটটি মালাইচাকির পিছনে বসানোর 'অথে-পাইলট' নামে একটি কম্পিউটারের সাহায্য নিয়ে খুব অঙ্ক কাটাছেঁড়া করা হয়। ফলে, এই অস্ত্রোপচারে ক্রত সেরে ওঠেন রোগী। অপারেশনের তিন-চার দিনের মধ্যে স্বচ্ছদে বাড়ি চলে যেতে পারেন। প্রচলিত প্রথায় তিন দিনের আগে হাটাই সম্ভব হয় না। নতুন পদ্ধতির এই অস্ত্রোপঢ়াবের খরচ একই বলে জানিবেছেন বেলডিউ কর্তৃপক।

जनसता

29th January, 2015

वेलव्यु में घटना प्रत्यारोपण की नई तकनीक

क्लाल्यु स युटना प्रत्यारायण को गड़ तकनाक के बेलाबू कोलिक में गई व अलाबुर्जिक कहनीक बाने एडलीस कंप्यूटर सहारका-प्रात पुरना व कार (ने एड हिन रिलेसॉस्ट) प्रत्यारीला हुन, क्लीनवा है। समयार को इसकी सुरकात हुई। इस मीक रत्त राज्यु क्लीलिक से सेहंडो पी टेडल, डॉ. कुम्म किरण, डॉ. दिलीच कुम्मर मजुनदार, डॉ. स्तोय कुमार के समझ हुई कोल्युट उपस्थित थे। बाद में टेडल ने पपकारी को सामार्गा कि जयारी से मह मई कालीक मंगाई गई है। अल्येश्वरा के किसी अस्थातल में यह तकनीक नही है। उन्होंने बताया कि खेलपु में हर मा सेतीस से पालीस पुठने या पिक कमस का स्लावरोषण होता था। इस्तेन करनीक के आने से इसलें और ज्यादा पति आ जाएगी। इन्होंने चताया कि छह दिन के भीवर मधीन स्वस्थ होकर बताने किरले लोगा।

सन्सार्गा इव सर्वत्र पुरवते नापवः क्ववित।।

गुरुवार, 28 नवम्बर 2013, वर्ष 68, अंक 217, पूर्णांक 23553

घुटनों की तकलीफ दूर करे महज एक ऑपरेशन



चलना – फिरमा, दींड्ना – कूदन, हर काम जाना सकको बहुत पर्याद आता है, पर उस के साथ और कहे अन्य कारणों को वजह रो हमारे दिनिक जोरान में कई सारी परिशानियों आने लगाती हैं। न हम टीक से चार ना है है और न हो अन्य जान कर पाते हैं। दे परात्तिवासी दिन प्रतितित्त क्वान हो अंधान हैं। अच्च जर कर पात आजकल तकनीक में बहुत सारे परिवर्तन आ गर्वे हैं। अच्च हर काम जल्द से जल्द क कमा खर्च में करने की बोशिया की अंधा उसके किसी अन्त ने इस दुदें को लेगा हो। बेल व्य अस्तताल ने इंधा में हो एक नवी तकनीक से लोगों को परिवर करवार है। अच्च तह से किये गरे ऑपसेसन में रोगियों को कम में कमा तीन दिन कड़े होने में राम जाते हैं, चीचा दिन चलने – फिरने में लगता है। चोचों के उन्हें होने में राम जाते हैं, चीचा दिन चलने – फिरने में लगता है। चोचों के उन्हें होने में रिट में उसे अस्मताल से खुट्टी गिलती है। minimally invasive computer assisted total knee atthroptasty surgery द्वारा आप किस रिट ऑपसेसन कत्वात हैं, उसी दिन आप अपने परित्र एवं हैं से सकते हैं। सीदियों पर चढ़ना – उत्तरना भी आप दूर्तर दिन से सुक कर सकते हैं। सीदियों पर चढ़ना – उत्तरना भी आप दूर्तर दिन से सुक कर सकते हैं। सीदियों को तिसरे दिन हो आपको अस्पताल में सुदर्श मिल सबती है।

বৰ্তমান

25th Jerus

নি, হিপ রিপ্লেসমেন্টে মুশকিল আসান 'অর্থোপাইলট' চালু হল বেলভিউতে



নাম সেধানে এই মেশানের সায়ায়ে অলাচেশন কর নার ১৪ লেকেশাট সম্মানের মধ্যেই মেশী সম্পূর্ণ বৃদ্ধ হ

दैनिक जागरण

29th January, 2013



मशीन का उद्घाटन करते बेलब्यू के

कोलकाता: एमपी हिंडला समूड के धमुख विकित्सालय बेलव्यू दलीनिक में सोमवार घूटना व ज्वाइंट रिप्टेसमेंट आपरेशन के लिय उच्चस्तरीय आर्थीणइलट मशीन का



23 November, 2013

বেলভিউ ক্লিনিকে হাঁটুর অ্যান্থোপ্লাস্টি

इंग्लिंड সমস্যা সমাধানে নতুন দিগন্ত বেলভিউ
ক্রিনিকে। সম্প্রতি এখানে চালু হল কম্পিউটার
পরিচালিত ইটুর অ্যাপ্রোপ্রামিট। সবচেয়ে উন্নত
চিকিৎসা পদ্ধতির মধ্য দিয়ে রোগীদের এই পরিষেবা
দেওয়া হবে বলে জানিয়েছেন বেলভিউ-এর ইটু
প্রতিস্থাপন বিভাগের প্রধান ভাঃ সন্তোষ কুমার।
ভাক্তারদের দাবি, সাধারণত ইটুতে অস্ত্রোপচারের
পরে তিনদিনের মধ্যে রোগী নিজের পায়ে দাঁড়াতে
পারে। ইটিতে পারে চারদিনের দিন। কিন্তু ইটুতে
অ্যাপ্রোপ্রাস্টির পরে অস্ত্রোপচারের
দিনেই রোগী উঠে
দাঁড়াতে পারবে। কাজে যোগ দিতে পারবে
কয়েকদিনের মধ্যে। এমনকী অ্যাপ্রোপ্রাস্টির সময়
রক্তপাতও তুলনায় অনেক কম হয়।

□ বিভালিত বিলাক অবিকাক
স্বাম্বার্য অবেক কম হয়।

□ বিলাক বিলাক
স্বাম্বার্য অবেক কম হয়।

□ বিলাক বিলাক বিলাক বিলাক বিলাক বিলাক
স্বাম্বার্য অবেক কম হয়।

□ বিলাক
স্বাম্বার্য অবেক কম হয়।

□ বিলাক
স্বাম্বার্য অবেক কম হয়।

□ বিলাক ব

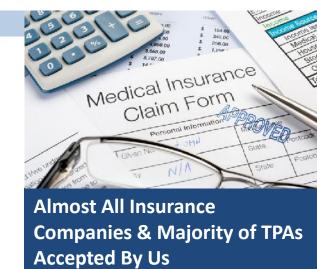


We accept Cashless Mediclaim

#	Name	
1	Apollo Munich Insurance Co Ltd	
2	Max-Bupa Health Insurance Co Ltd	
3	Star Health and Allied Insurance Co. Ltd.	
4	Life Insurance Corporation of India	
5	Aviva Life Insurance	
6	Birla Sun Life Insurance	
7	Bajaj Allianz Life Insurance Co Ltd	
8	Bharti AXA Life Insurance Co Ltd	
9	HDFC Standard Life Insurance Company Ltd.	
10	ICICI Prudential Life Insurance Co. Ltd.	
11	IDBI Fortis Life Insurance Co, Ltd.	
12	Max New York Life Insurance Co. Ltd.	
13	MetLife India Insurance Co. Ltd.	
14	Reliance Life Insurance Co. Ltd.	
15	SBI Life Insurance Co. Ltd.	
16	Star Union Dai-ichi Life Insurance Co. Ltd.	
17	TATA AIG Life Insurance Co. Ltd.	
18	Bajaj Allianz General Insurance Co Ltd	
19	Bharti Axa General Insurance Co. Ltd.	
20	Cholamandlam MS General Insurance Co. Ltd	
21	Future Generali India Insurance Co.Ltd.	
22	HDFC Ergo Genral Insurance Co Ltd	
23	ICICI Lombard General Insurance Co. Ltd.	
24	IFFCO Tokio General Insurance Co. Ltd.	
25	National Insurance Co Ltd	
26	Reliance General Insurance Co. Ltd.	
27	Shriram General Insurance Company Limited	
28	Royal Sundaram Alliance Insurance Co. Ltd.	
29	Tata AIG General Insurance Co Ltd	
30	The New India Assurance Co. Ltd.	
31	The Oriental Insurance Co. Ltd.	
32	United India Insurance Co. Ltd.	
00	11: 10 0 11 0 111	

Universal Sompo General Insurance Co. Ltd

33

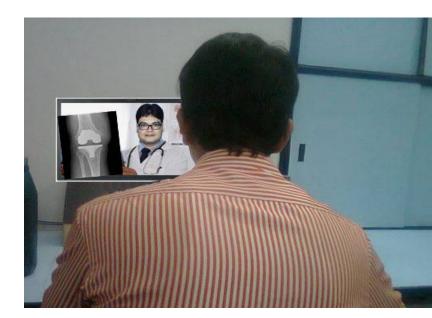






Consult the Doctor via Online or Video Conference

Dr. Santosh Kumar is available for video conference with the patients for better understanding between the patient and the doctor. What you need to do is to fill in the form in the website [format given below] and submit. You will be intimated duly over phone/through mail the date and time for video conference.



You need to have Skype (free software for video conferencing) downloaded in your computer. Now add Dr. Kumar in the contact with his ID, E-mail and Phone No that will be communicated to you. You should have a web camera attached to your computer. You can interact with the doctor at the pre appointed date and time.

* Name :	
* Address :	
* City :	
* Pincode :	
* Phone :	
* E-mail :	
* Why do you want to go for video conferencing with the doctor :	
Submit	Reset



For Outstation Patients

If you reside outside of Kolkata, you can contact us in either of these ways:



Online Consult with Doctor. Please check our website for details



Video Conference with Doctor Kindly go through the Video Conference page



Tele Consult with Doctor Please call the Helpline numbers



Meet Doctor In Person. Before surgery / procedure, do meet the Dr in person once.



Patient's Suite / Room
Patient can choose either Suite or Normal room



Treatment Centre Location
This is situated at the heart of Kolkata city



Guest Suite / Room [Family members / Friends accompanying the Patient can choose to stay at this Star Hotel situated adjacent to the Treatment Centre: as per their budget / preference]





For Communities & Institutions

For The Kind Attention Of

- Hon. President / Secretary
- Admin. Dept. / Committee Heads
- Medical Officers / Office Bearers / Volunteers Of :
- Government /
 Para Govt. Bodies

NGOs / Voluntary Organisations

- Schools / Colleges / Universities
- Educational / Research
 Institutions
- Housing Societies / Residential Colonies
- Senior Citizens' Groups / Old Age Homes
- Sports Bodies / Sports Training Institutions
- Group of Children / Persons With Special Needs [Orthopaedic]

We can help you or involve with your organization in any the following ways:

- Group Health Checks Ups for your members
- Health Education Programs,
 Seminars for your members
- Special Health Cards / Packages for members
- Concessions in Procedures / Implants / Doctor Fees

Please Call: +91 98319 11584 For Tieup / Health Program





For the Kind Attention Of

- CMOs [Chief Medical Officers]
- HR / PMIR / Admin. Heads
- VP / Centre / Divisional Heads
- CEOs / Directors / Management

By having a Corporate Tieup with us, You & Your employees can have the following benefits:

Concession in Treatment Employees Health
Screening

Employees Health
Talk / Seminar

Pre Approved Treatment Loan

Exclusive Package For Employees

On-Site Health Checkup

Corporate Health
Desk Setup

Ortho Panel Membership Reimbursement Facility

Priority Treatment Facility

Corporate TeleHealth Clinic

Corporate Medi Tourism Facilitation Liaison Office / Ortho Concierge

Ortho Health Tele Triage Health Education via Corp. Intranet


Please Call: +91 98319 11584

For Corporate Tieup / Program / Panel Membership





As India is a leader in Medical Tourism, you can get the following benefits while taking treatment with us:



Kolkata is 3rd largest metro in India & one of the largest in Asia. Meditourism is flourishing here with patients from all over the world including USA, UK, Australia, Europe, Gulf, African & surrounding Asian countries.



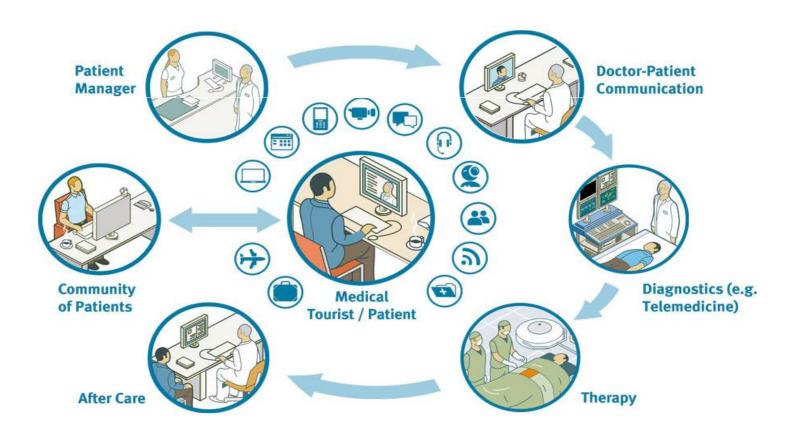
Please Call: +91 98363 65632

International Patient Manager / Co-ordinator





If you reside outside India, you can contact our Patient Relation Manager who will guide you through these process to make your treatment comfortable.



Please Call: +91 98363 65632

International Patient Manager / Co-ordinator



The Fees

For Consultation In Person / Visit

• Rs 800 INR

• \$ 13 [US Dollars]

For Consultation With Digital X-Ray

• Rs 1,000 INR

• \$ 16 [US Dollars]

For Video Conference With Doctor

• Rs 600 INR

• \$ 10 [US Dollars]

For Tele Consultation • Rs 300 INR

• \$ 5 [US Dollars]

For Special Consultation

• Rs 100 INR

• \$ 2 [US Dollars]

For Charitable Purpose. Only 5 Patients / Day. With Prior Appointment.

For Online Consultation

• FREE

• \$ 0 [US Dollars]

Via Email.
Will be Co-ordinated with
Patient Relations Manager

For Group Consultation

As Per Case& No. of Patients

For Communities /
For Charitable Groups /
For NGOs / VOs / Etc

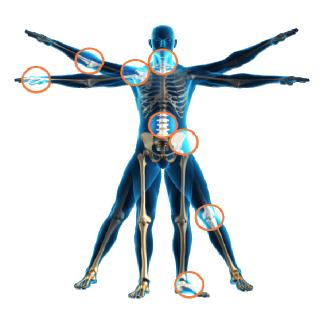
Please Call: +91 98363 65632 [Patient Relations Manager / Co-ordinator]



About the Foundation

Poorva International Orthopaedic Foundation was created as a health charity dedicated solely to help people build, maintain and restore their bone and joint health. We do this by raising and allocating funds for the research, education, treatment and care that help patients to live and move independently - longer and stronger.

We invite you to help us in whatever capacity you can to fight against orthopaedic diseases & disorders. Your participation helps the tens of thousands of people living with pain, isolation, unhappiness and an inability to enjoy life due to bone and joint disorders such as arthritis, osteoporosis and injury.



Founded in 2014, Poorva Orthopaedic Foundation is a national registered charity powered by professional staff and network of volunteers. The Foundation is Kolkata's only health charity dedicated solely to helping people maintain and restore their bone and joint, or orthopaedic health.

What we do

Poorva Orthopaedic Foundation raises money through the trustees' donations and invests those funds in programs to advance orthopaedic research, promote patient and public education, and improve community care.

The Foundation is committed to patient education and to providing patients and their families with accurate, up-to-date information that will make going through orthopaedic surgery a little easier and less frightening.

Our Vision:

To be Patients' voice for bone and joint health.

Our Mission:

To achieve excellence in bone and joint health, mobility and function for all patients through the advancement of research, education, and care.

Our Values:

<u>People</u>: We work in the interest of orthopaedic patients, their families, and the professionals who treat them and for the future of any Individual who may require orthopaedic care.

<u>Making a Healthy Difference</u>: We contribute to the health of our communities and our nation by working with volunteers, patients, professionals, government and industry toward timely and quality access to bone and joint care.

<u>Good Governance</u>: We are committed to excellence in the governance of our organization and will do so ethically, morally, according to the law, and towards the achievement of our Mission.

Help to keep people on the move!



eBOOK DISCLAIMER

- 1. This ebook is not intended as a substitute for the medical advice of physicians. The reader should regularly consult a physician in matters relating to his/her health and particularly with respect to any symptoms that may require diagnosis or medical attention.
- 2. Any trademarks, service marks, product names or named features are assumed to be the property of their respective owners, and are used only for reference. There is no implied endorsement if we use one of these terms.
- 3. The author / publisher of this Ebook and the accompanying materials have used their best efforts in preparing this Ebook. The author / publisher make no representation or warranties with respect to the accuracy, applicability, fitness, or completeness of the contents of this Ebook. The information contained in this Ebook is strictly for educational purposes. Therefore, if you wish to apply ideas contained in this Ebook, you are taking full responsibility for your actions.
- 4. The eBook has been circulated to a limited group of private readers at free of cost. There is no commercial gain by way of sale of book.
- 5. Every care has been taken to prevent copyrighted images / contents from appearing in the ebook. But if by chance any minute part of the content had appeared without our knowledge, kindly notify us if you are the rightful owner. We shall have them removed immediately.
- 6. The author and publisher shall in no event be held liable to any party for any direct, indirect, punitive, special, incidental or other consequential damages arising directly or indirectly from any use of this material, which is provided "as is", and without warranties.
- 7. Also, you should use this information as you see fit, and at your own risk. Your particular situation may not be exactly suited to the examples illustrated here; in fact, it's likely that they won't be the same, and you should adjust your use of the information and recommendations accordingly.





POORVA INTERNATIONAL ORTHOPAEDIC FOUNDATION



Connect with us

Call: +91 98363 65632

Mob: +91 98319 11584

Email: santdr@gmail.com

Visit: www.mykneemylife.org

Consult:

Ortho Dept., Belle Vue Clinic, 7 Loudon Street, Kolkata 700 017, West Bengal, India

Regd. Office : Beliaghata, Kolkata 700 010